

FLOORPLAN OPTIONS

We personalise our floorplans.

Talk to us about our huge range of ready-to-go design options or simply visit www.burbank.com.au/south-australia for more details.

Facades available:

Overall home length	18.83m	
Overall home width	11.15 m	
Wiltshire, Eastwood		
Lancaster, Sheffield, Swansea		
Callington, Harrogate, Kent		

Total	178.4m ²	19.2sq
Porch	5.3m ²	0.6sq
Garage	36.6m ²	3.9sq
Residence	136.5m ²	14.7sq

Listed details based on Sheffield facade floorplan (illustrated)

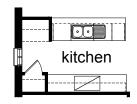


OPTION K1

Provide Kitchen upgrade including relocation of ref. space with laminated cabinet above, microwave provision with pot drawer under, 2no. 900mm base cupboards,

2no. 900mm overhead cupboards, 900mm underbench oven, 900mm hotplate with 900mm retractable rangehood above.

Change extent of benchtop and tiled splashback to suit.



OPTION G1

Provide extension to Garage to create additional Storage area. Increases area by 4.58m². Increases width by 850mm.



OPTION LD1

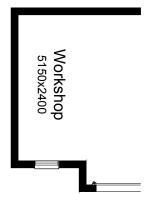
Provide prefabricated laminated laundry trough cabinet with insert trough including additional benchtop

2no. 800mm overhead, 2no. 800mm base cupboards with tiled splash back between in lieu of standard trough.



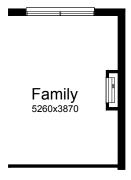
OPTION G2

Provide extension to Garage to create Workshop area including additional window to suit.
Increases width by 2400mm.
Increases area by 13.51m².



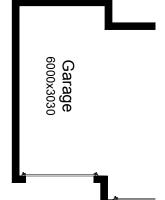
OPTION IP1

Provide Real Flame Inspire 900 gas fireplace, 400mm off floor level in a 1400mm x 420mm boxed out plaster wall with a 4 sided black fascia to family room side wall.



OPTION G3

Provide triple car Garage including additional roller door to front. Increases area by 20.51m². Increases width by 3120mm.



OPTION EP1

Provide Alfresco to rear of dwelling including additional 2no brick piers & earth floor to rear Meals room.

Increase area by 14.35m².

